

# What's New in Portfolio Manager®?

**EPA's ENERGY STAR Portfolio Manager tool helps you measure and track energy use, water use, and greenhouse gas emissions of your buildings, all in a secure online environment.** You can use the results to identify under-performing buildings, set investment priorities, verify efficiency improvements, and receive EPA recognition for superior energy performance.

By entering details about your property and consumption data for energy or water, you can:

- ✓ Assess whole building energy performance.
- Track changes in energy, water, greenhouse gas emissions, and cost over time.
- Track green power purchases.
- Create custom reports.
- Share data with others.

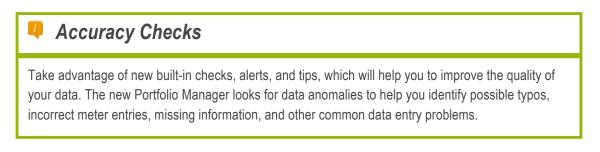
Learn more about the new tool's features and functionalities!

#### Navigate with Ease

The new Portfolio Manager user interface is streamlined and simple to navigate, and the tabular format allows you to easily switch between views at the property and portfolio levels.

ENERGY STAR® PortfolioManager™				
MyPortfolio	Sharing	Planning	Reporting	Recognition

Portfolio Manager's database architecture has also been optimized, resulting in increased system speed and performance.



**Expanded Options for** 

**Property Type** 

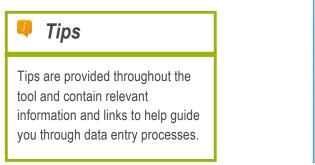
All property types can use Portfolio

Manager to measure and track energy performance. The new tool contains an

expanded list of property types – 85 total – offering more specific categorization to facilitate comparison among properties.

### Enter Data Using Built-In Wizards

If you are a beginner user or need some assistance, Portfolio Manager has built-in wizards to help you add a property or an energy meter. The tool will help you along the way, asking questions about your data and guiding you through data entry and other actions.





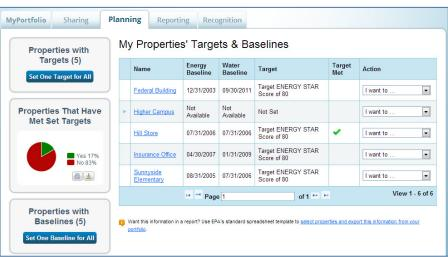
#### **Connect & Share with Others**

Connecting with other users and sharing data is easy to do in Portfolio Manager! First, connect with Portfolio Manager users, just like you would in any social networking application. Then, share one building with one user, or multiple buildings with multiple users at one time, with just a few clicks of the mouse - all while specifying which information others can see and modify. You can share your properties, performance documents, and reports with your Portfolio Manager connections.

#### Plan & Set Goals

The new Portfolio Manager includes tabs specifically for planning and goal setting. These tabs allow you to:

- Set targets and baselines for your entire portfolio or for individual buildings.
- Identify properties that reach a particular target.
- View performance tables with current and baseline performance information and median and target levels.
- Note other certifications (e.g. LEED, Green Globes).
- Track your energy projects.



# Display Data in Colorful Charts & Graphs

Share your progress with others in your organization with reports, charts, and graphs that are colorful and easy to generate. Portfolio Manager has several built-in report options, as well as functionality to create your own custom reports.

## **Use New Design Features**

Have you used Target Finder in the past to ensure that your new building designs were energy efficient? Now you can assess your designs using all of the great Target Finder functionality, right within your Portfolio Manager account. Use the new Portfolio Manager design features to:

- Save energy and property information of your new building design project for future comparison against actual performance.
- Compare your energy estimates with your design target and the national median for your property type.
- Compare between estimated, as-designed and actual energy consumption once the property is built and occupied.
- ✓ Generate documentation for "Designed to Earn the ENERGY STAR" recognition.

## Apply for the ENERGY STAR Certification

Portfolio Manager includes a widget that helps you track progress through the ENERGY STAR application process. There are prominent notifications on application status and a checklist that shows completed steps. Additionally, you can revise and generate applications without having to contact User Support, and you can submit applications electronically directly from within Portfolio Manager without having to mail them in.

#### Learn More!

To learn more about Portfolio Manager, visit www.energystar.gov/benchmark.

To get answers to your questions, visit <u>www.energystar.gov/buildingshelp</u>.

